ENERGY SECTOR





SERIES OF SINGLE-PHASE METERS **IE14xx**

- SINGLE-PHASE DIRECT CONNECTED DIN-RAIL MOUNTING METER.
- CLASS 1 FOR ACTIVE ENERGY AND CLASS 2 FOR REACTIVE ENERGY.
- MAXIMUM CURRENT 40 A (I_{max}).
- OPTIONS: S0, RS485 (Modbus), M-Bus.
- **SIDE IR COMMUNICATION** FOR ADDONS.
- NFC OPTION FOR EASY SETTING AND READING.
- LIMIT CONTROL (ALARM) FUNCTION.





FEATURES

- Single-phase direct connected DIN-rail mounting meter.
- Class 1 for active energy according to EN 62053-21 and MID approval (option) for class B according to EN 50470-3.
- Class 2 for reactive energy according to IEC 62053-23.
- o Bidirectional energy measurement (imp./exp.).
- o Maximum current 40 A (I_{max}).
- o Basic current 5 A (I_b).
- o 230 V rated system voltage input (U_n).
- \circ $\;$ Voltage operating range (-20 % ... +15 %) $\rm U_{\rm n}.$
- o Reference frequencies 50 Hz and 60 Hz.
- o Power consumption voltage circuit < 10 VA at $U_{\rm n}$.
- \circ $\;$ Power consumption current circuit < 0.1 VA at $\;I_{h}.\;$
- Temperature range climatic condition as indoor meter according IEC 62052-11.
- Custom LCD display with 7 digits (100 Wh resolution).
- o Multifunctional front red LED.
- o LED constant 1000 imp/kWh.
- o IR serial communication (optional).
- o Capacitive touch button for setting and control.
- o Backlight for better visibility.
- Special functions added for easier integration into monitoring and control systems.
- Measurements of:
 - power (active/reactive/apparent),
 - energy (active/reactive/apparent),
 - voltage,
 - current,
 - frequency,
 - power factor,
 - power angle,
 - active tariff (option),
 - THD of voltage,
 - THD of current.
- Pulse output according to IEC 62053-31 (option).
- o RS485 Serial communication with Modbus protocol (option).
- M-Bus Serial communication (option).
- NFC communication for easy setting and downloading meter data.
- Tariff management (up to 4 tariffs manageable via communication – option).
- DIN-rail mounting according to EN 60715.
- Ambient operation temperature 55 °C/70 °C (valid only for IE14MD).

- Limit control (Alarm) function can give info about exceeded conditions and trigger BICOM switch through IR communication.
- Sealable terminal cover.
- 1 DIN module width.

DESCRIPTION

The meters IE14xx and IE14Mx (MID certified) are intended for energy measurements in a single-phase electrical power network, and can be used in residential, industrial and utility applications. Meters measure energy directly in 2-wire networks according to the principle of fast sampling of voltage and current signals. A built-in microprocessor calculates energy and other electrical quantities from the measured signals. It also controls LCD, LED, IR communication, and optional extensions.

A capacitive touch button on the front of the energy meter enables access to switch between measurements and settings in the menu.

Connecting terminals can be sealed up against nonauthorised access with protection covers. They are built to be fastened according to EN 60715 standard.

Meter has an optional built-in optical (IR) communication port on the side. It can be used for controlling Bistable switch — BICOM or in combination with SG smart gateway (more info about BICOM and SG can be found on https://www.iskra.eu/)

Meter can be equipped with:

- S0 output intended for connection to the devices that are checking and monitoring consumed energy.
- RS485 serial communication with the MODBUS protocol — data is available in different formats prepared for easier integration into third party control and monitoring systems.
- M-Bus serial communication which enables data transmission and thus the connection of the measuring places into the network for the control and management with energy.
- NFC communication implemented for parametrization as well as for reading data (e.g. counters, measurements, etc.) from the smart meter.

PLEASE NOTE mobile application for NFC communication is not available at our company.



INSTALLATION

WARNING: Installation must be carried out and inspected by a specialist or under his supervision. When working on the meter, switch off the mains voltage! It is recommended to use 40 A fuse for the line protection.

NOTE: Neutral wire must be connected to the meter.

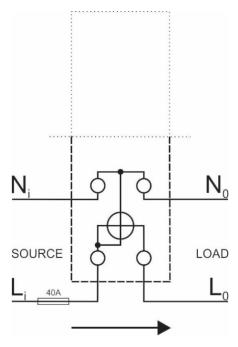


Figure 1: Connection diagram

Mark	Meaning	
Lı	Line input	
Nı	Neutral input	
Lo	Line output	
N_O	Neutral output	

Connection of modules:

Meter can be equipped with different modules.

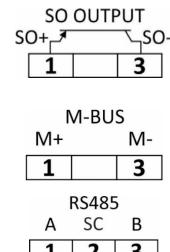


Figure 2: Types of modules

Table below is showing equipped combinations.

Auxiliary terminal	1	2	3
Pulse output	S0+		SO-
M-Bus	M+		M-
RS485*	Α	**SC	В

^{*}It is recommended to use ferrite bead on communication line RS485 (two turns) to reduce radiated emission.

Table 1: Survey of communication connection

DIMENSIONAL DRAWINGS

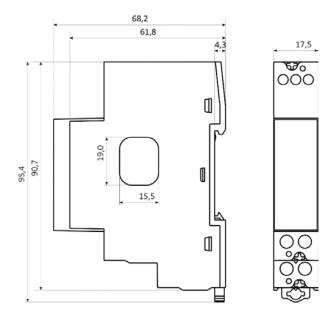


Figure 3: Dimensional drawing of IE14xx

TECHNICAL DATA

Rail mounting according DIN EN 60715.

Mechanical characteristics of input:

Main inputs:

Contacts capacity:
 Flexible (Rigid)
 *Ferrule contact length should be 10 mm.

Connection screws: M3.5
 Recommended/Max torque: 0.8/0.9 Nm (PH1)

• Length or removed isolation:

10 mm

Auxiliary contacts:

Contact capacity: 0.25 mm²...1 (2.5) mm²
 Screws: M3
 Recommended/Max torque: 0.5/0.6 Nm
 Length or removed isolation: 8 mm

^{**}It is intended to be used for shielding for RS485.



Measuring input:

Single phase (1b) Type: Reference current (I_{ref}): 5 A Maximum current (I_{max}): 40 A Minimum current (I_{min}): 0.25 A Transitional current (I_{tr}): 0.5 A Starting current: 20 mA Power consumption at I_{ref}: < 0.1 VA Nominal voltage (U_n) : 230 V (-20 %...+15 %) Power consumption at U_n : < 10 VA Nominal frequency (f_n) : 50 Hz and 60 Hz Minimum measuring time: 10 s

Accuracy:

Active energy:

- class 1 EN 62053-21
- class B EN 50470-3
- ± 1.5 % from I_{min} to I_{tr}
- ± 1 % from I_{tr} to I_{max}

Reactive, Apparent energy:

- class 2 IEC 62053-23
- $\bullet \quad \pm 2.5 \ \% \ from \ I_{min} to \ I_{tr}$
- ±2 % from I_{tr} to I_{max}

Voltage:

• ±1 % of measured value

Current:

- ±1 % of I_{ref} from I_{st} to I_{ref}
- ±1 % of measured value from I_{ref} to I_{max}

Active Power:

- ± 1 % of nominal power ($U_n * I_{ref}$) from I_{st} to I_{ref}
- ±1 % of measured value from I_{ref} to I_{max}

Reactive, Apparent power:

- ±2 % of nominal power from I_{st} to I_{ref}
- ±2 % of measured value from I_{ref} to I_{max}

Frequency:

• ±0.1 % of measured value

LCD:

Number of digits: 7 Height of digits: 5.5 mm

LED:

Colour: red
Pulse rate: 1000 imp/kWh
LED on: no load indication

Pulse output:

 $\begin{array}{lll} \text{Pulse rate:} & 1000 \text{ imp/kWh} \\ \text{Pulse duration:} & 32 \text{ ms} \pm 2 \text{ ms} \\ \text{Rated voltage DC:} & 27 \text{ V max} \\ \text{Switched current:} & 27 \text{ mA max} \\ \text{Standard:} & \text{IEC 62053-31 (A&B)} \end{array}$

M-Bus Serial communication (option):

Type: M-Bus
Speed: 300 bit/s to 9600 bit/s
Protocol: M-Bus

RS485 Serial communication (option):

Type: RS485
Speed: 1200 bit/s to 115200 bit/s
Protocol: MODBUS RTU

Optical IR communication (option):

Type: IR
Connection: via USB adapter
Speed: 19200 bit/s
Frame: 8, N, 2
Protocol: MODBUS RTU
Address: 33
Remark: all settings are fixed

NFC (option):

Protocol ISO/IEC 14443 Part 2 and 3 compliant
Frequency range 13.56 Mhz
Baudrate 106 kbps
Operating distance up to 15 mm from LCD
(distance depends on used reader)

Ambient conditions and Safety:

According standards for indoor active energy meters.

Temperature and climatic condition according to IEC 62052-11:

- Dust/water protection IP50 (For IP51 it should be installed in appropriate cabinet.)
- Operating temp. range:

Standard:

-25°C... +55°C (non-condensing humidity) -25°C... +70°C (non-condensing humidity) – valid only for IE14MD

Storage temp. range -30°C... +70°C
 Enclosure material: self-extinguish complying UL94 V

Indoor meter: yes
 Degree of pollution: 2
 Protection class: II
 Installation category 300 V_{rms} cat.III

IEC 62052-31



Mechanical environment: M1

Electromagnetic environment: E2

Humidity: non condensing Weight (with packaging): 150 g (170 g) Installation: DIN Rail 35 mm

Dimensions (W x H x D):

17.5 mm x 90.7 mm x 68.2 mm

Package dimensions (W x H x D):

Colour:

37 mm x 91 mm x 78 mm

RAL 7035

Security seals: must be from plastic material

(MID types are shipped with two plastic sealing wires)

EU DIRECTIVES CONFORMITY:

EU Directive on Measuring Instruments 2014/32/EU.

EU Directive on EMC 2014/30/EU.

EU Directive on Low Voltage 2014/35/EU.

EC Directive WEEE **2002/96/EC.** EU Directive RED **2014/53/EU**

DISPOSAL



It is forbidden to deposit electrical and electronic equipment as municipal waste. The manufacturer or provider shall take waste equipment free of charge.

ORDERING CODE

022433925000	IE14-S	Single phase energy meter 40 A, S0, without capacitive touch button
022433925100	IE14MS	Single phase energy meter 40 A, S0, MID
022433925200	IE14MN	Single phase energy meter 40 A, SO, IR, NFC, MID
022433925300	IE14MM	Single phase energy meter 40 A, M-Bus, IR, NFC, MID
022433925400	IE14MD	Single phase energy meter 40 A, RS485 MODBUS, IR, NFC, 70°C range, MID

DICTIONARY:

RMS Root Mean Square PO Pulse output

PA Power angle (between current and voltage)

PF Power factor

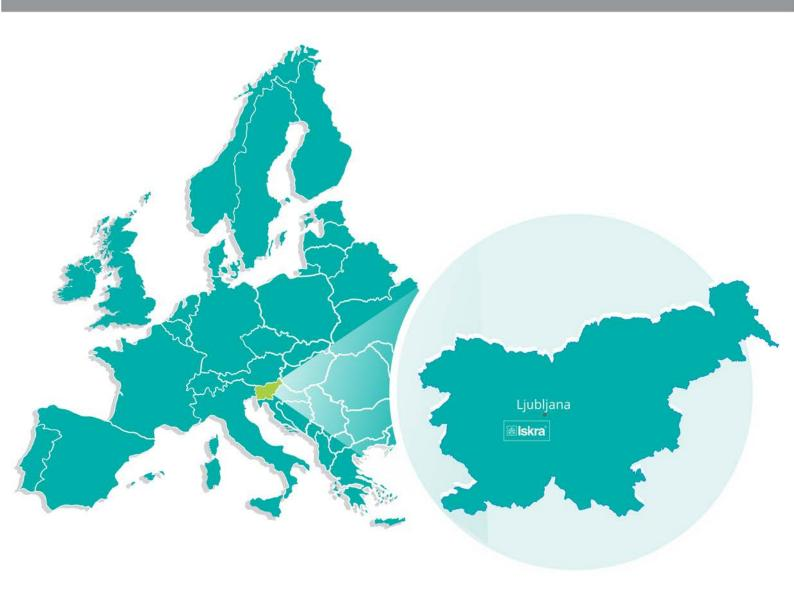
THD Total harmonic distortion

MODBUS/DNP3 Industrial protocol for data transmission
MiQen ISKRA setting and acquisition Software

AC Alternating quantity

IR Infrared (optical) communication

SC Shield



Iskra, d.o.o. **BU** Ljubljana Stegne 21

SI-1000 , Ljubljana Phone: + 386 1 513 10 00

Iskra IP, d.o.o.

Vajdova ulica 71 SI-8333, Semič Phone: +386 7 384 94 54

Iskra Sistemi - M dooel

Ul, Dame Gruev br. 16/5 kat 1000, Skopje Phone: +389 75 444 498

Iskra, d.o.o. **BU Capacitors** Vajdova ulica 71

SI-8333, Semič Phone: +386 7 38 49 200

Iskra STIK, d.o.o.

Ljubljanska cesta 24a SI-4000, Kranj Phone: +386 4 237 22 33

Iskra Commerce, d.o.o.

Hadži Nikole Živkoviča br. 2 11000, Beograd Phone: +381 11 328 10 41

Iskra, d.o.o. **BU MIS**

Ljubljanska c. 24a SI-4000, Kranj Phone: +386 4 237 21 12

Iskra Lotrič, d.o.o.

Ljubljanska c. 24a SI-4000, Kranj Phone: +386 4 237 21 12

Iskra Hong Kong Ltd.

33 Canton Road, T.S.T. 1705, China HK City Phone: +852 273 00 917

Iskra, d.o.o. **BU Batteries & Potentiometers** Šentvid pri Stični 108

SI-1296, Šentvid pri Stični Phone: +386 1 780 08 00

Iskra ODM, d.o.o.

Ljubljanska c. 24a SI-4000, Kranj Phone: +386 4 237 21 12

ISKRA ELECTRONICS GmbH

Südliche Münchner Str. 55 82031 Grünwald Deutschland

Iskra, d.o.o. **BU Electroplating** Glinek 5

SI-1291, Škofljica Phone: +386 1 366 80 50

Iskra Tela L, d.o.o.

Omladinska 66 78250 , Laktaši Phone: +387 51 535 890

